



Questions? 1-800-969-7424 info@stortrack.com www.stortrack.com



Table of Contents

Market Snapshot · · · · · · · · · · · · · · · · · · ·
Unit Types Offered · · · · · · · · · · · · · · · · · · ·
Overall Market Supply Metrics · · · · · · · · · · · · · · · · · · ·
12 Month Trailing Average Rate History
10x10 Reg · · · · · · · · · · · · · · · · · · ·
10x10 CC · · · · · · · · · · · · · · · · · ·
Rate per Square Foot by Unit Type · · · · · · · · · · · · · · · · · · ·
Average Unit Type Rates · · · · · · · · · · · · · · · · · · ·
Average Rates History · · · · · · · · · · · · · · · · · · ·
All Units Without Parking · · · · · · · · · · · · · · · · · · ·
All Stores List · · · · · · · · · · · · · · · · · · ·

Executive Summary

Market: Radcliff, KY

Market Type: City

Comparisons are made with: National Totals and Averages and Kentucky State Total and Averages

Market Snapshot

The Market Snapshot is a one-look overview of the market.

	This Market	State	National
Net Rentable Sq Ft	329,827	33,879,228	2,782,794,635
Sq Ft per Capita			
• 2021 Sq Ft per Capita	14.44	7.54	8.44
2024 Sq Ft per Capita	14.19	7.52	8.34
2026 Sq Ft per Capita	13.99	7.46	8.23
Sq Ft per Household	37.18	19.38	22.44
Total Stores	12	1,040	63,675
• REITS	1	63	9,733
Mid Ops	6	389	23,614
Small Ops	5	588	30,359
New Developments	0	25	3,632
Sq Ft of Developments	N/A	1,268,498	280,068,078
Stores opened within the last year	0	8	926
Demographics			
2021 Population	22,839	4,494,141	329,725,481
2024 Population	23,244 (+0.02% change)	4,504,464 (+0% change)	333,584,158 (+0.01% change)
2026 Population	23,583 (+0.03% change)	4,541,442 (+0.01% change)	338,018,925 (+0.03% change)
Households	8,870	1,748,475	124,010,992
Rental Households	4,553	563,173	43,858,831

Market Snapshot Continued

	This Market	State	National
Rental Households Percentage	51.33%	32.21%	35.37%
Median Household Income	\$48,325	\$55,454	\$69,021
Average Rate Per Square Feet			
All Units without Parking	\$1.04	\$1	\$1.27
All Units with Parking	\$1.01	\$0.95	\$1.22
Regular Units	\$0.89	\$0.78	\$1.04
Climate Controlled Units	\$1.29	\$1.27	\$1.47
Only Parking	\$0.17	\$0.31	\$0.43
Rate Trend (12 months)	-2.22%	0.61%	0.74%
Units Not Advertised	14%	18%	21%
Market Including Known Developments			
Net Rentable Sq Ft	329,827	35,147,726	3,062,862,713
Sq Ft per Capita			
2021 Sq Ft per Capita	14.44	7.82	9.29
2024 Sq Ft per Capita	14.19	7.8	9.18
2026 Sq Ft per Capita	13.99	7.74	9.06
Sq Ft per Household	37.18	20.1	24.7
Total Stores	12	1,065	67,307
• REITS	1	65	10,165
Mid Ops	6	391	24,049
Small Ops	5	588	30,363

Unit Types Offered

Analysis of the most common unit types - with the percentage of Stores in the market currently offering that unit type.

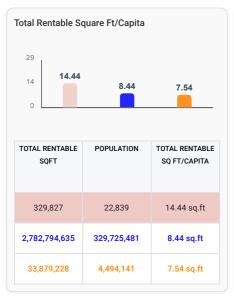
ALL UNITS WITHOUT PARKING	ALL UNITS WITH PARKING	ALL REG	ALL CC	ALL PARKING	5X5 REG	5X5 CC	5X10 REG	5X10 CC	10X10 REG	10X10 CC	10X15 REG	10X15 CC	10X20 REG	10X20 CC	10X30 REG	10X30 CC	CAR PARKING	RV PARKING
50.00%	50.00%	50.00%	33.33%	8.33%	16.67%	16.67%	33.33%	25.00%	50.00%	33.33%	41.67%	16.67%	41.67%	8.33%	8.33%	8.33%	N/A	8.33%
97.68%	100.00%	87.60%	48.55%	18.10%	29.56%	32.35%	61.94%	41.25%	70.22%	42.37%	57.54%	35.94%	65.99%	30.40%	35.32%	10.54%	3.56%	17.09%
98.35%	100.00%	93.41%	49.63%	24.91%	32.78%	28.02%	72.71%	41.76%	79.67%	44.69%	71.25%	39.01%	73.44%	33.33%	45.60%	14.29%	2.93%	24.18%

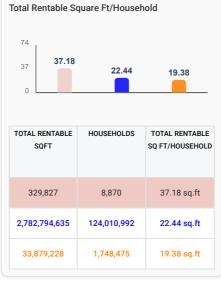
This Market
 National Totals and Averages
 Kentucky State Total and Averages

Overall Market Supply Metrics

Analysis of supply metrics in the market. A side-by-side bar chart comparison, shows the Market's Total Rentable Square Footage per Capita, Total Rentable Square Footage per Household and Total Rentable Square Footage per Rental Property.

Demographic data based on the U.S. Census Bureau's 2021 American Community Survey.







12 Month Trailing Average Rate History

View 12 month trailing average rates for the past one year.

Summary - (Premium - Rate Per Square Foot, Any Floor)

		ALL UNITS WITHOUT PARKING	ALL UNITS WITH PARKING	ALL REG	ALL CC	ALL PARKING	5X5 REG	5X5 CC	5X10 REG	5X10 CC	10X10 REG	10X10 CC	10X15 REG	10X15 CC	10X20 REG	10X20 CC	10X30 REG	10X30 CC	CAR PARKING	RV PARKING
Market	Average Price	\$1.04	\$0.99	\$0.83	\$1.29	\$0.17	\$1.26	\$1.90	\$1.11	\$1.59	\$0.96	\$1.16	\$0.71	\$0.97	\$0.70	\$0.88	\$0.67	\$0.78	-	\$0.17
Gold Vault Storage 1355 N Wilson Rd, Radcliff, KY 40160	12 mo. trailing avg.	\$1.02	\$1.02	\$0.86	\$1.31	-	\$1.00	\$1.60	\$1.04	\$1.50	\$0.85	\$0.95	\$0.66	\$0.87	\$0.68	-	-	-	-	-
Dixie Storage 1736 South Dixie Boulevard, Radcliff, KY 40160	12 mo. trailing avg.	-	-	-	-	-	-	-	-	-	-	-	-	-	-	-	-	-	-	-
Rent-A-Space Mini Warehouses - Radcliff 176 Vine St, Radcliff, KY 40160	12 mo. trailing avg.	-	-	-	-	-	-	-	-	-	-	-	-	-	-	-	-	-	-	-
Blue Sky Self Storage - Radcliff 1295 South Dixie Boulevard, Radcliff, KY 40160	12 mo. trailing avg.	-	-	-	-	-	-	-	-	-	-	-	-	-	-	-	-	-	-	-
U-Haul Moving & Storage of Radcliff 501 W Lincoln Trail Blvd, Radcliff, KY 40160	12 mo. trailing avg.	\$1.54	\$1.03	\$0.40	\$1.60	\$0.17	-	\$2.12	-	\$1.56	\$1.21	\$1.37	-	\$1.21	-	\$1.19	-	-	\$0.17	\$0.17
Red Dot Storage - Radcliff 2500 S Dixie Blvd, Radcliff, KY 40160	12 mo. trailing avg.	\$1.03	\$1.03	\$0.98	\$1.35	-	\$1.54	-	\$1.11	\$1.61	\$0.93	\$1.15	\$0.71	-	\$0.66	-	-	-	-	-
DJ's Storage LLC 125 Commerce Dr, Radcliff, KY 40160	12 mo. trailing avg.	-	-	-	-	-	-	-	-	-	-	-	-	-	-	-	-	-	-	-
Radcliff Mini Storage 262 Shelby Ave, Radcliff, KY 40160	12 mo. trailing avg.	\$0.77	\$0.77	\$0.77	-	-	-	-	\$1.10	-	\$0.75	-	\$0.64	-	\$0.60	-	-	-	-	-

12 Month Trailing Average Rate History Continued

Summary - (Premium - Rate Per Square Foot, Any Floor)

		ALL UNITS WITHOUT PARKING	ALL UNITS WITH PARKING	ALL REG	ALL CC	ALL PARKING	5X5 REG	5X5 CC	5X10 REG	5X10 CC	10X10 REG	10X10 CC	10X15 REG	10X15 CC	10X20 REG	10X20 CC	10X30 REG	10X30 CC	CAR PARKING	RV PARKING
Knox Locks Self Storage 924 North Dixie Boulevard, Radcliff, KY 40160	12 mo. trailing avg.	\$1.25	\$1.25	\$1.24	\$1.27	-	-	-	-	-	\$1.18	\$1.25	\$1.30	\$1.30	-	-	-	-	-	-
A Another Room Self Storage - Radcliff 100 W. Knox Boulevard, Radcliff, KY 40160	12 mo. trailing avg.	\$1.00	\$1.00	\$0.88	\$1.13	-	-	-	\$1.26	\$1.68	\$0.93	\$1.25	\$0.81	\$1.07	\$0.72	\$0.88	\$0.67	\$0.78	-	-
Turbo Storage - Radcliff 1625 N Logsdon Parkway, Radcliff, KY 40160	12 mo. trailing avg.	\$1.09	\$1.09	\$1.09	-	-	-	-	\$1.68	-	\$1.26	-	\$0.97	-	\$0.79	-	\$0.73	-	-	-
Safe Storage Solutions 329 North Wilson Road, Radcliff, KY 40160	12 mo. trailing avg.	-	-	-	-	-	-	-	-	-	-	-	-	-	-	-	-	-	-	-

Specific Unit - 10x10 Reg (Premium - Rate Per Square Foot, Any Floor)

		MAR 2023	APR 2023	MAY 2023	JUN 2023	JUL 2023	AUG 2023	SEP 2023	OCT 2023	NOV 2023	DEC 2023	JAN 2024	FEB 2024
	Market Average Price	\$0.97	\$0.97	\$0.98	\$0.99	\$0.99	\$1.00	\$1.00	\$1.00	\$1.00	\$1.00	\$1.00	\$0.99
Dixie Storage 1736 South Dixie Boulevard, Radcliff, KY 40160	12 mo. trailing avg.	-	-	-	-	-	-	-	-	-	-	-	-
Gold Vault Storage 1355 N Wilson Rd, Radcliff, KY 40160	12 mo. trailing avg.	\$0.85	\$0.85	\$0.85	\$0.85	\$0.85	\$0.85	\$0.85	\$0.85	\$0.85	\$0.85	\$0.85	\$0.85
U-Haul Moving & Storage of Radcliff 501 W Lincoln Trail Blvd, Radcliff, KY 40160	12 mo. trailing avg.	\$1.13	\$1.13	\$1.13	\$1.14	\$1.14	\$1.14	\$1.15	\$1.17	\$1.18	\$1.19	\$1.20	\$1.21
Safe Storage Solutions 329 North Wilson Road, Radcliff, KY 40160	12 mo. trailing avg.	-	-	-	-	-	-	-	-	-	-	-	-
Turbo Storage - Radcliff 1625 N Logsdon Parkway, Radcliff, KY 40160	12 mo. trailing avg.	\$1.04	\$1.06	\$1.07	\$1.09	\$1.11	\$1.15	\$1.18	\$1.20	\$1.21	\$1.24	\$1.26	\$1.26
Rent-A-Space Mini Warehouses - Radcliff 176 Vine St, Radcliff, KY 40160	12 mo. trailing avg.	-	-	-	-	-	-	-	-	-	-	-	-

12 Month Trailing Average Rate History Continued

Specific Unit - 10x10 Reg (Premium - Rate Per Square Foot, Any Floor)

		MAR 2023	APR 2023	MAY 2023	JUN 2023	JUL 2023	AUG 2023	SEP 2023	OCT 2023	NOV 2023	DEC 2023	JAN 2024	FEB 2024
Knox Locks Self Storage 924 North Dixie Boulevard, Radcliff, KY 40160	12 mo. trailing avg.	\$1.50	\$1.50	\$1.50	\$1.50	\$1.45	\$1.40	\$1.36	\$1.31	\$1.27	\$1.24	\$1.21	\$1.18
A Another Room Self Storage - Radcliff 100 W. Knox Boulevard, Radcliff, KY 40160	12 mo. trailing avg.	\$0.93	\$0.93	\$0.93	\$0.93	\$0.93	\$0.93	\$0.93	\$0.93	\$0.93	\$0.93	\$0.93	\$0.93
Blue Sky Self Storage - Radcliff 1295 South Dixie Boulevard, Radcliff, KY 40160	12 mo. trailing avg.	-	-	-	-	-	-	-	-	-	-	-	-
Radcliff Mini Storage 262 Shelby Ave, Radcliff, KY 40160	12 mo. trailing avg.	\$0.68	\$0.68	\$0.69	\$0.69	\$0.70	\$0.70	\$0.71	\$0.71	\$0.72	\$0.73	\$0.74	\$0.75
DJ's Storage LLC 125 Commerce Dr, Radcliff, KY 40160	12 mo. trailing avg.	-	-	-	-	-	-	-	-	-	-	-	-
Red Dot Storage - Radcliff 2500 S Dixie Blvd, Radcliff, KY 40160	12 mo. trailing avg.	\$0.99	\$0.96	\$0.93	\$0.92	\$0.91	\$0.91	\$0.92	\$0.93	\$0.92	\$0.93	\$0.93	\$0.93

Specific Unit - 10x10 CC (Premium - Rate Per Square Foot, Any Floor)

		MAR 2023	APR 2023	MAY 2023	JUN 2023	JUL 2023	AUG 2023	SEP 2023	OCT 2023	NOV 2023	DEC 2023	JAN 2024	FEB 2024
	Market Average Price	\$1.29	\$1.28	\$1.26	\$1.24	\$1.22	\$1.21	\$1.19	\$1.19	\$1.19	\$1.19	\$1.19	\$1.18
Turbo Storage - Radcliff 1625 N Logsdon Parkway, Radcliff, KY 40160	12 mo. trailing avg.	-	-	-	-	-	-	-	-	-	-	-	-
Safe Storage Solutions 329 North Wilson Road, Radcliff, KY 40160	12 mo. trailing avg.	-	-	-	-	-	-	-	-	-	-	-	-
DJ's Storage LLC 125 Commerce Dr, Radcliff, KY 40160	12 mo. trailing avg.	-	-	-	-	-	-	-	-	-	-	-	-
Radcliff Mini Storage 262 Shelby Ave, Radcliff, KY 40160	12 mo. trailing avg.	-	-	-	-	-	-	-	-	-	-	-	-
Red Dot Storage - Radcliff 2500 S Dixie Blvd, Radcliff, KY 40160	12 mo. trailing avg.	\$1.38	\$1.35	\$1.32	\$1.27	\$1.27	\$1.24	\$1.21	\$1.17	\$1.17	\$1.18	\$1.18	\$1.15
U-Haul Moving & Storage of Radcliff 501 W Lincoln Trail Blvd, Radcliff, KY 40160	12 mo. trailing avg.	\$1.28	\$1.28	\$1.28	\$1.29	\$1.29	\$1.29	\$1.30	\$1.31	\$1.33	\$1.34	\$1.35	\$1.37
Dixie Storage 1736 South Dixie Boulevard, Radcliff, KY 40160	12 mo. trailing avg.	-	-	-	-	-	-	-	-	-	-	-	-
A Another Room Self Storage - Radcliff 100 W. Knox Boulevard, Radcliff, KY 40160	12 mo. trailing avg.	\$1.25	\$1.25	\$1.25	\$1.25	\$1.25	\$1.25	\$1.25	\$1.25	\$1.25	\$1.25	\$1.25	\$1.25
Gold Vault Storage 1355 N Wilson Rd, Radcliff, KY 40160	12 mo. trailing avg.	\$0.95	\$0.95	\$0.95	\$0.95	\$0.95	\$0.95	\$0.95	\$0.95	\$0.95	\$0.95	\$0.95	\$0.95

12 Month Trailing Average Rate History Continued

Specific Unit - 10x10 CC (Premium - Rate Per Square Foot, Any Floor)

		MAR 2023	APR 2023	MAY 2023	JUN 2023	JUL 2023	AUG 2023	SEP 2023	OCT 2023	NOV 2023	DEC 2023	JAN 2024	FEB 2024
Rent-A-Space Mini Warehouses - Radcliff 176 Vine St, Radcliff, KY 40160	12 mo. trailing avg.	-	-	-	-	-	-	-	-	-	-	-	-
Blue Sky Self Storage - Radcliff 1295 South Dixie Boulevard, Radcliff, KY 40160	12 mo. trailing avg.	-	-	-	-	-	-	-	-	-	-	-	-
Knox Locks Self Storage 924 North Dixie Boulevard, Radcliff, KY 40160	12 mo. trailing avg.	\$1.50	\$1.50	\$1.50	\$1.50	\$1.42	\$1.32	\$1.25	\$1.25	\$1.25	\$1.25	\$1.25	\$1.25

Rate per Square Foot by Unit Type

Analysis of the average rate per square foot by each of the most common unit types.

ALL UNITS WITHOUT PARKING	ALL UNITS WITH PARKING	ALL PARKING	ALL REG	ALL CC	5X5 REG	5X5 CC	5X10 REG	5X10 CC	10X10 REG	10X10 CC	10X15 REG	10X15 CC	10X20 REG	10X20 CC	10X30 REG	10X30 CC	CAR PARKING	RV PARKING
\$1.04	\$0.98	\$0.28	\$0.82	\$1.29	\$1.26	\$1.90	\$1.12	\$1.59	\$0.96	\$1.16	\$0.71	\$0.97	\$0.70	\$0.88	\$0.67	\$0.78	N/A	\$0.17
\$1.27	\$1.22	\$0.43	\$1.04	\$1.47	\$2.03	\$2.15	\$1.37	\$1.63	\$1.06	\$1.33	\$0.92	\$1.17	\$0.83	\$1.14	\$0.76	\$1.11	\$0.49	\$0.42
\$1.00	\$0.95	\$0.31	\$0.78	\$1.27	\$1.54	\$1.93	\$1.06	\$1.47	\$0.81	\$1.16	\$0.70	\$1.05	\$0.66	\$1.01	\$0.60	\$1.01	\$0.50	\$0.30

[■] This Market ■ National Totals and Averages ■ Kentucky State Total and Averages

Average Unit Type Rates

Comparison of each of the most common unit types and the average Advertised Online rate for each.

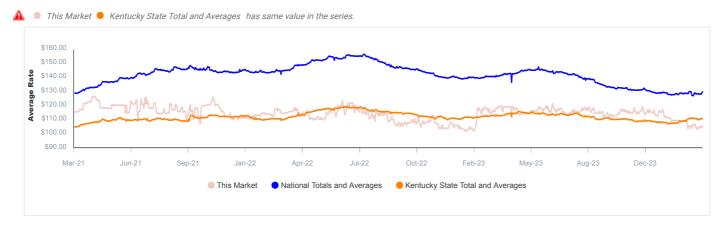
ALL UNITS WITHOUT PARKING	ALL UNITS WITH PARKING	ALL PARKING	ALL REG	ALL CC	5X5 REG	5X5 CC	5X10 REG	5X10 CC	10X10 REG	10X10 CC	10X15 REG	10X15 CC	10X20 REG	10X20 CC	10X30 REG	10X30 CC	CAR PARKING	RV PARKING
\$105.58	\$105.43	\$99.95	\$100.08	\$115.30	\$31.50	\$47.48	\$55.75	\$79.65	\$96.49	\$116.24	\$106.60	\$145.00	\$140.60	\$175.00	\$201.00	\$235.00	N/A	\$99.95
\$129.31	\$130.21	\$142.39	\$124.91	\$137.96	\$50.65	\$53.80	\$68.60	\$81.72	\$106.45	\$132.59	\$138.55	\$176.10	\$166.19	\$227.90	\$229.08	\$333.27	\$138.92	\$142.95
\$110.54	\$110.54	\$110.48	\$100.44	\$130.85	\$38.52	\$48.24	\$53.08	\$73.49	\$80.91	\$116.46	\$105.73	\$156.98	\$131.70	\$201.00	\$179.67	\$303.51	\$163.05	\$107.28

■ This Market ■ National Totals and Averages ■ Kentucky State Total and Averages

Average Rates History

Historical graphs showing the average rate over the past 36 months for each of the most common unit types.

All Units Without Parking (Last 3 Years)



All Stores List

Profile information on every store in the market. Store profile information includes the Store Name, Store Address, Total Rentable Square Footage, Year Opened, Company owner and/or Operating Company, Rate Volatility over the past 30 days.

Total Square Feet values displayed here are obtained from public sources, including city and county property records. When this information is unavailable, StorTrack uses mapping tools or internal models to estimate the size of the property - such properties have an asterisk (*) next to their Total Square Feet value.

How is Rentable Square Feet (RSF) calculated for each property?

RSF is 95% of TSF if the property has 1 floor | RSF is 85% of TSF if the property has 2 floors | RSF is 75% of TSF if the property has 3 or more floors | RSF is 95% of TSF if the property has an unknown number of floors

The class type is a proprietary store classification system. Facilities are categorized based on data concerning rental rates, population, median household income and more.

Available mile 501 W Lincoln Trail Blvd, Radcliff, KY 40160 Monday - Thursday 07:00 AM - 07:00 PM				Drive Distance Drive Time Total Square Feet Rentable Square Footage Class Type		0.28 mile 2.21 minutes 85,718 sqft 81,432 sqft A			Marketing Scorecard Contactability Paid Search Search Social Media			41/100 6/11 5/35 2/15 7/14	
Saturday Sunday		07:00 AM - 09:00 AM -	- 07:00 PM		Store Type Rate Volatility		Self	f Storage and F	Parking	Website			21/25
5x5 Reg	5x5 CC	5x10 Reg	5x10 CC	10x10 Reg	10x10 CC	10x15 Reg	10x15 CC	10x20 Reg	10x20 CC	10x30 Reg	10x30 CC	Car Parking	RV Parking
×	~	×	~	~	~	×	Ø	×	Ø	×	×	Ø	~
Monday - Saturday Sunday	ay 09:00 AM - 01:00 PM Class Type B Social Media				ecard	0/100 0/11 0/35 0/15 0/14 0/25							
5x5 Reg	5x5 CC	5x10 Reg	5x10 CC	10x10 Reg	10x10 CC	10x15 Reg	10x15 CC	10x20 Reg	10x20 CC	10x30 Reg	10x30 CC	Car Parking	RV Parking

All Stores List Continued

Rate availa	able for this ur	it type	×	Rate not ava	ilable for this u	nit type		Rate pre	viously availal	ble, but not cur	rently advertis	sed	
Knox Locks Self Storage 0.7 mile 924 North Dixie Boulevard, Radcliff, KY 40160 Monday - Sunday 09:00 AM - 05:00 PM			Drive Distance Drive Time Total Square Feet Rentable Square Footage Class Type Store Type Rate Volatility		0.9 mile 2.46 minutes 18,412 sqft 17,491 sqft B Self Storage and Parking N/A			Marketing Scorecard Contactability Paid Search Search Social Media Website			42/100 6/11 5/35 6/15 7/14 18/25		
5x5 Reg	5x5 CC	5x10 Reg	5x10 CC	10x10 Reg	10x10 CC	10x15 Reg	10x15 CC	10x20 Reg	10x20 CC	10x30 Reg	10x30 CC	Car Parking	RV Parking
×	×	×	×	Ø	Ø	Ø	Ø	×	×	×	×	×	×
	Rent-A-Space Mini Warehouses - Radcliff 1.03 miles 176 Vine St, Radcliff, KY 40160			Drive Distance Drive Time Total Square Feet Rentable Square Footage Class Type Store Type Rate Volatility		1.64 miles 4.06 minutes 8,867 sqft 8,424 sqft B Self Storage N/A		Marketing Scorecard Contactability Paid Search Search Social Media Website			9/100 0/11 5/35 0/15 0/14 4/25		
5x5 Reg	5x5 CC	5x10 Reg	5x10 CC	10x10 Reg	10x10 CC	10x15 Reg	10x15 CC	10x20 Reg	10x20 CC	10x30 Reg	10x30 CC	Car Parking	RV Parking
×	×	×	×	×	×	×	×	×	×	×	×	×	×
Available	Monday - Friday			Drive Distance Drive Time Total Square Feet Rentable Square Footage Class Type Store Type Rate Volatility		1.4 miles 3.74 milutes 21,181 sqft 18,003 sqft B Self Storage 0%		Marketing Scorecard Contactability Paid Search Search Social Media Website			22/100 3/11 5/35 1/15 0/14 13/25		
5x5 Reg	5x5 CC	5x10 Reg	5x10 CC	10x10 Reg	10x10 CC	10x15 Reg	10x15 CC	10x20 Reg	10x20 CC	10x30 Reg	10x30 CC	Car Parking	RV Parking
~	~	~	~	~	~	~	~	~	×	×	×	×	×
Monday - F Saturday Sunday				Drive Distance Drive Time Total Square Feet Rentable Square Footage Class Type Store Type Rate Volatility		3.8: 75,; 71,6 B	6 miles 2 minutes 370 sqft 602 sqft f Storage and F	Parking	Mark Contac Paid Se Search Social Websit	earch Media	ecard	23/100 3/11 5/35 1/15 0/14 14/25	
5x5 Reg	5x5 CC	5x10 Reg	5x10 CC	10x10 Reg	10x10 CC	10x15 Reg	10x15 CC	10x20 Reg	10x20 CC	10x30 Reg	10x30 CC	Car Parking	RV Parking
×	×	~	~	~	~	~	~	~	~	~	~	×	×
Monday - F Saturday Sunday	1295 South				Drive Distance Drive Time Total Square Fe Rentable Squar Class Type Store Type Rate Volatility		4.3 20,2 19,2 B	2 miles 7 minutes 224 sqft 213 sqft		Mark Contac Paid Se Search Social Websit	earch Media	ecard	29/100 3/11 0/35 5/15 1/14 20/25
Sunday									I	I			
5x5 Reg	5x5 CC	5x10 Reg	5x10 CC	10x10 Reg	10x10 CC	10x15 Reg	10x15 CC	10x20 Reg	10x20 CC	10x30 Reg	10x30 CC	Car Parking	RV Parking

All Stores List Continued

✓ Rate available for this unit type X Rate				Rate not avai	vailable for this unit type 💸 Rate previously avail				viously availab	ne, but not cun			
ion all	DJ's Storage LLC 1.59 miles 125 Commerce Dr, Radcliff, KY 40160			Drive Distance Drive Time Total Square Feet Rentable Square Footage Class Type Store Type Rate Volatility			2.72 miles 6.26 minutes 7,114 sqft 6,758 sqft B Self Storage N/A			Marketing Scorecard Contactability Paid Search Search Social Media Website			0/100 0/11 0/35 0/15 0/14 0/25
5x5 Reg	5x5 CC	5x10 Reg	5x10 CC	10x10 Reg	10x10 CC	10x15 Reg	10x15 CC	10x20 Reg	10x20 CC	10x30 Reg	10x30 CC	Car Parking	RV Parking
×	×	×	×	×	×	×	×	×	×	×	×	×	×
Monday - S	Turbo Storage - Radcliff 1.66 miles 1625 N Logsdon Parkway, Radcliff, KY 40160 Monday - Sunday 12:01 AM - 11:59 PM				Drive Distance Drive Time Total Square Feet Rentable Square Footage Class Type Store Type Rate Volatility			2.21 miles 4.53 minutes 15,506 sqft 14,730 sqft B Self Storage and Parking 2%			Marketing Scorecard Contactability Paid Search Search Social Media Website		
5x5 Reg	5x5 CC	5x10 Reg	5x10 CC	10x10 Reg	10x10 CC	10x15 Reg	10x15 CC	10x20 Reg	10x20 CC	10x30 Reg	10x30 CC	Car Parking	RV Parking
×	×	~	×	~	×	~	×	~	×	Ø	×	×	×
	Dixie Storage 1.99 miles 1736 South Dixie Boulevard, Radcliff, KY 40160			10160	Drive Time Total Square Feet Rentable Square Footage Class Type Store Type Rate Volatility		5.39 minutes 9,024 sqft 8,573 sqft B Self Storage N/A			Contactability Paid Search Search Social Media Website			6/11 0/35 1/15 8/14 18/25
5x5 Reg	5x5 CC	5x10 Reg	5x10 CC	10x10 Reg	10x10 CC	10x15 Reg	10x15 CC	10x20 Reg	10x20 CC	10x30 Reg	10x30 CC	Car Parking	RV Parking
×	×	×	×	×	×	×	×	×	×	×	×	×	×
	Radcliff Mini Storage 2.5 miles 262 Shelby Ave, Radcliff, KY 40160 Monday - Sunday 12:01 AM - 11:59 PM												
	262 Shelby	Ave, Radcliff, KY	Y 40160		Drive Distance Drive Time Total Square Fe Rentable Square Class Type Store Type Rate Volatility		6.21 8,99 8,54 B	9 miles 1 minutes 91 sqft 11 sqft		Mark Contac Paid Se Search Social I Website	earch Media		15/100 6/11 0/35 1/15 0/14 8/25
Monday - S	262 Shelby	Ave, Radcliff, KY	Y 40160	10x10 Reg	Drive Time Total Square Fe Rentable Square Class Type Store Type		6.21 8,99 8,54 B Self	1 minutes 91 sqft 11 sqft	10x20 CC	Contac Paid Se Search Social I	tability earch Media		6/11 0/35 1/15 0/14
	262 Shelby <i>i</i> Sunday	Ave, Radcliff, KY	Y 40160 - 11:59 PM	10x10 Reg	Drive Time Total Square Fe Rentable Square Class Type Store Type Rate Volatility	e Footage	6.21 8,99 8,54 B Self 3%	I minutes 01 sqft 11 sqft ^c Storage	10x20 CC	Contac Paid Se Search Social I Websit	earch Media		6/11 0/35 1/15 0/14 8/25
Monday - S	262 Shelby A Sunday 5x5 CC x Red Dot S 2500 S Dixie	Ave, Radcliff, KY 12:01 AM 5x10 Reg Storage - Rac Blvd, Radcliff, I 08:00 AM	Y 40160 - 11:59 PM 5x10 CC X dcliff 3.06 mill	~	Drive Time Total Square Fe Rentable Square Class Type Store Type Rate Volatility 10x10 CC	10x15 Reg	6.21 8,99 8,54 B Self 3% 10x15 CC ×	I minutes 91 sqft 41 sqft 5 Storage	×	Contac Paid Se Search Social I Website 10x30 Reg	tability earch Media e 10x30 CC × eting Score tability earch	Car Parking × ecard	6/11 0/35 1/15 0/14 8/25
Monday - S 5x5 Reg Monday - S	262 Shelby A Sunday 5x5 CC x Red Dot S 2500 S Dixie	Ave, Radcliff, KY 12:01 AM 5x10 Reg Storage - Rac Blvd, Radcliff, I 08:00 AM	5x10 CC x dcliff 3.06 mil	~	Drive Time Total Square Fe Rentable Square Class Type Store Type Rate Volatility 10x10 CC X Drive Distance Drive Time Total Square Fe Rentable Square Class Type Store Type	10x15 Reg	6.21 8,99 8,54 B Self 3% 10x15 CC ×	I minutes 21 sqft 11 sqft 11 sqft 11 sqft 10x20 Reg whiles 10x20 sqft 225 sqft	×	Contac Paid Se Search Social I Websits 10x30 Reg X Mark Contac Paid Se Search Social I	tability earch Media e 10x30 CC × eting Score tability earch	Car Parking × ecard	6/11 0/35 1/15 0/14 8/25 RV Parking X 38/100 8/11 0/35 7/15 1/14

StorTrack's Marketing Scorecard

The StorTrack Marketing Scorecard is a scoring mechanism for judging the activity and effectiveness of a Store's local marketing. This enables us to create a methodology for comparison and competitive insight.

The Scorecard is created by monitoring five different areas of a Store's marketing activities. StorTrack has created a weighted scoring process for each of these five categories. The category scores are what you see on the Marketing Scorecard page.

Website (25 Points)

The Website Content scoring is based on the availability of the below factors: Multiple pages, Navigation, Photos, Video, Map/Directions, Reviews/Testimonials	0-7 Score
Online Pricing for the store is based on the pricing data available online and the volatility.	0-7 Score
Online promotions is based on the promotion advertised for the unit types and on the Home page of the store website.	0-5 Score
The Metadata score is based on the search options available for finding a location, a sitemap, a search box to identify a specific page, etc.	0-3 Score
Direct booking engine is scored based on the website ability to complete an online rental/reservation.	0-3 Score

Search (Nonorganic) (35 points)

The score for the store is determined based on the order of the search result occurrence and the a results within the Advertisement content section on the first page of the search results. The scores are listed below based searching on the following platforms with the keywords "self-storage [city name]".

Additionally we check if the store is listed on an aggregator website like Sparefoot, SelfStorage.com, Storagefront, etc.

Buys Google Adwords	0-12 Score
Buys Bing Ads	0-8 Score
Buys Yelp Ads	0-5 Score
Buys YellowPages Ads	0-5 Score
Listed on aggregator	0-5 Score

Search (organic) (15 points)

The score for the store is determined based on the keywords "self-storage [city name]" and if store appears on the first page of the search results.

First Page on Google	0-4 Score
First Page on Bing	0-3 Score
First Page on Yelp	0-3 Score
First Page on YellowPages	0-3 Score
GoogleMaps	0-2 Score

Social Media (14 points)

The social media score is based on the availability of the company profile, location specific profile, and posts within the last week and last month.

Facebook	0-7 Score
Twitter	0-7 Score

Contactability (11 points)

This score is based on the ease and methods to contact the store.

Contact Form/Direct Phone Number	0-3 Score
24/7 Customer Support Center	0-3 Score
Chat Support on Website	0-2 Score
1-800/Toll Free Number	0-3 Score